

## Healthcare Facilities



# Enhancing Life Safety at Healthcare Facilities with Xtralis VESDA

## High Risk and Expensive Consequences

There are many factors to consider when protecting a healthcare facility from fire:

- Presence of combustible products such as paper, plastics and linen
- Electrical equipment, power supplies and cabling near volatile gases and alcohol-based preparations
- · Old or aging electrical cables
- · Human error including smoking cigarettes



The hidden fuel load in a hospital is significant. Consider the distribution of bottled oxygen throughout the facility.

#### **Consequences of Fire**

- Life safety risks, especially for immobile and frail patients
- Loss of expensive medical equipment, drugs and facilities
- Service disruption and downtime causing immeasurable loss to the community



The cost, complexity and inconvenience of evacuating the elderly and frail is best avoided, especially in the event of a nuisance alarm.

#### **Fire Detection Considerations**

- Specialized areas such as MRI (magnetic resonance imaging) facilities are very sensitive to the presence of metallic and electronic components. Installation of only plastic pipes in the area reduces maintenance concerns.
- Roof spaces and ducts where a large amount of electrical cables, lighting, power, heating and cooling equipment are concealed
- Spread of potentially toxic smoke throughout the facility
- · Critical interruption of clinical operations and care
- · Cost, complexity and dangers of evacuation
- · Cost of maintenance due to restricted access

## Why Use an Xtralis VESDA Air-sampling Smoke Detection (ASD) System?

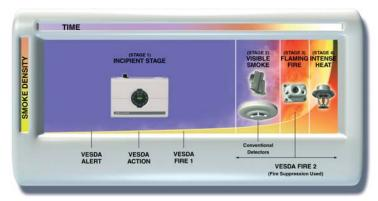
Xtralis VESDA detectors buy time to respond to a fire threat, minimizing damage and maximizing the time available for a safe and orderly evacuation. The key advantages are:

- The high sensitivity of an Xtralis VESDA detector allows alarm thresholds to be set for the earliest possible fire investigation and response to avoid an evacuation.
- Multiple configurable alarms provide very early warning, allowing time for investigation, security management and subsequent warnings to initiate automated fire department notification, evacuation and suppression.
- **Disguised** and/or **tamper-proof** sampling avoids accidental damage and deters vandalism.
- The ability to locate sampling holes where smoke will travel and to position the detector in a remote location that has easy access for maintenance
- Remote monitoring and configuration of detectors improves control and cost of ownership in unmanned or secured areas.
- Xtralis VESDA systems maintain an event log, which allows analysis of smoke and detector response trends for forensic incident analysis.

A fire at a psychiatric hospital in North London in 2008 caused widespread panic among patients and up to £60 million in damage. It was the third major hospital fire in London that year.

#### **Early Detection for Life Safety Assurance**

Clearly the best time to detect a fire is at the incipient stage, the point where damage can be minimized and response options can be maximized.



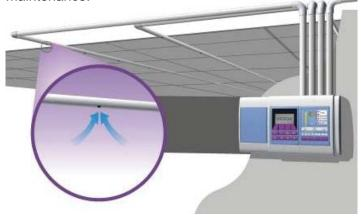
Xtralis VESDA uniquely monitors the entire progression of a fire — easily detecting smoke long before it is visible and long before any other form of smoke detection.

#### **Reduced Cost of Nuisance Alarms**

Having multiple alarm levels activated throughout the progression of a potential fire enables early investigation by facility staff. Their initial response can be at a low operational cost while the threat of fire remains low, reducing the cost of any potential nuisance alarms.

#### **Tolerance and Reliability**

VESDA systems are renowned for reliable operation in the high airflow, humidity and dust found in airconditioning ducts, cable tunnels, elevator shafts, escalators and boiler rooms. Placing the detector outside the area to be protected reduces the cost of maintenance.




A centralized VESDA detector draws air through a simple pipe network installed in the ceiling space.

#### Operating rooms Tolerant of washdown procedures



#### **MRI Facilities** Remote-sampling avoids fire service personnel and tools from being near equipment





early warning and reduces contamination risks





Computer facilities

Sensitivity in these high-airflow areas protects patient records



**Switch** equipment, substation rooms and tunnels

Tolerance to environmental extremes and contamination



Atriums and large, open spaces

Cumulative sampling ensures detection of diluted smoke



### Learn more about how Xtralis can help you

Xtralis provides powerful, early warning fire detection and integrated security solutions that identify threats before life, critical infrastructure or business continuity is compromised. The most respected business and top governments around the world rely on Xtralis to protect their personnel, assets and irreplaceable cultural and historic landmarks.

Xtralis is the inventor and pioneer of air-sampling smoke detection (ASD) technology, and Xtralis VESDA is the No. 1 ASD solution in the world.

VESDA detectors continuously sample air for even the smallest traces of smoke and provide valuable time to understand a threat and respond intelligently. These ASD solutions provide absolute detection in a wide range of environments -- from the dirtiest to the cleanest and from very small to large, open spaces. VESDA is the solution of choice for today's fire safety professionals.

- Very early detection to mitigate risk of business interruption and catastrophic loss
- 1,000 times more sensitive than traditional detectors
- · Reliable and continuous operation in extreme conditions when traditional smoke detection fails
- Central detector location and powerful networking capabilities for the industry's lowest cost of ownership

Xtralis VESDA systems are designed to overcome the difficult challenges involved in protecting healthcare facilities.

#### **Major Healthcare Facilities Protected by VESDA**

New Cross Hospital, UK	Fujian People's Hospital, China	Hillcrest Hospital, Australia
St. Rose Hospital, USA	St. Joseph's Hospital, USA	Wollongong Hospital, Australia
Royal Melbourne Hospital, Australia	St. Vincent's Hospital, Australia	Hospital Virgen del Rocio, Spain
Cedar-Sinai Hospital, USA	United Hospital, USA	Bethany Healthcare, Canada

#### **Need more information?**

Contact our nearest office or visit our Web site at www.xtralis.com.

www.xtralis.com www.vesda.ru Дистрибьютор в России (СНГ) +7 495 967 9339 +7 495 502 6619
The Americas +1 781 740 2223 Asia +852 2916 8894 Australia and New Zealand +61 3 9936 7000
Continental Europe +32 56 24 19 51 UK and the Middle East +44 1442 242 330

The contents of this document are provided on an "as is" basis. No representation or warranty (either express or implied) is made as to the completeness, accuracy or reliability of the contents of this document. The manufacturer reserves the right to change designs or specifications without obligation and without further notice. Except as otherwise provided, all warranties, express or implied, including without limitation any implied warranties of merchantability and fitness for a particular purpose are expressly excluded.

This document includes registered and unregistered trademarks. All trademarks displayed are the trademarks of their respective owners. Your use of this document does not constitute or create a licence or any other right to use the name and/or trademark and/or label.

This document is subject to copyright owned by Xtralis AG ("Xtralis"). You agree not to copy, communicate to the public, adapt, distribute, transfer, sell, modify or publish any contents of this document without the express prior written consent of Xtralis.

cument without the express prior written consent of Xtralis.

